



AND STREET















1984

Steve Caballero was the first Professional Skateboarder on to the Sessions Team Corey Obrien rides for the Sessions

1986 Sessions Mail order business starts selling skateboards

Ray Barbee rides for the Sessions Team

Salman Agah and Tim Brauch ride for Sessions

1990

Matt Hensley worked and rode for the Sessions Skateboard Shop in Chicago and rode for the Sessions

Skateboard Shop

John Cardiel Signature pants are released

Sessions Launches ESTE, with Salman Agah and Tim Brauch (RIP)

1996



Sessions snowboard shop is the first registard snowboard shop in the U.S.

Sessions snowboard shop first Pro Rider Terry Kidwell

Skateboard Shop

Sessions Mail order business starts selling snowboards

1986

Sessions snowboard shop team grows: Sean Palmer

Sessions begins to make outerwear

Sessions Jamie Lynn signature Jacket

Sessions introduces Gore-Tex to the outerwear line

Sessions release movie: Viva Sessions

SNOW

Music

1983

1984

1987

1990

1994 1996

1999

Sessions Mail order business starts Selling punk rock t-shirts and records

1986

Sessions Record Label is launched. Foot Fighters record and Descendents

No Use For A Name / Soda, 7"

Descendents Gotta (7" Single) Gwar, Penguin Attack (7" Single)

Supersuckers Hai Karate: 2 Coastin Classics' 7"

1993



1996

1999 1997



ALWAYS HAVE ALWAYS WILL



Darren Navarrette, Corey Duffel, Scott Bourne Chet Childress, Adam Alfaro, J.R. Neves, Charlie Wilkins Joe Hutchinson, Alex Chalmers, Austin Stevens Jon Ponts, Josh Perkins



Aaron "Jaws "Homoki Tristan Rennie Chris Greason

THE HISTORY OF



Shane McConkey (RIP) signature jacket released

snowboard brand to incorporate Recco into its garments

2006

Foo Fighters All My Life 7" Single

2001

Steve Caballero Bandology Vol. 1 (CD, Comp)

Audioslave Show Me How To Live (7" Single, Red)







Sessions is the first

Jacket collaboration 2010

Metallica / Sessions

Pearl Jam / Sessions

Jacket collaboration

2011





Jesse Paul rides

for Sessions

2016



Metallica / Sessions

2017

Led Zeppelin / Sessions Outerwear collaboration 2nd Jacket collaboration



Sessions has always represented the passion for doing things on a board The clothes, the music, and the life style. That will never change from now on. Go out and get some!

BEGINNING AS THE FIRST SNOWBOARD SHOP IN NORTH AMERICA, SESSIONS STANDS PROUDLY AS AN INFLUENCER OF SNOWBOARDINGS COUNTER CULTURE AND INNOVATOR OF BAR NONE OUTERWEAR. NOW. WITH 37+ YEARS OF HERITAGE, OUR BRAND STILL ADVOCATES FOR BOHEMIAN LIFESTYLE WHILE PRODUCING EXCEPTIONAL WINTER APPAREL. INSPIRED BY MUSIC, SKATEBOARDING AND SNOWBOARDING, WE ARE QUICK TO INVITE ANYONE WITH THE LOVE OF STANDING SIDEWAYS TO BE A PART OF THE MOVEMENT - A MOVEMENT MUCH MORE THAN JUST BOARDIN'. SURE, WE LOVE FIRST CHAIRS, APRESKI AND ALL THE TALL TALES SHARED BEFORE AND AFTER RIPPING, BUT WHAT WE BELIEVE IN IS LIVING PASSIONATELY. SO, BALANCED SOMEWHERE IN-BETWEEN SKATE GRINDS AND THE 9 TO 5 GRIND, SESSIONS HAS BEEN AND WILL INDEFINITELY CONTINUE TO BE ABOUT SESSIONING LIFE...

JACKETS



OUR MISSION IS TO PROVIDE THE SESSIONS CUSTOMER WITH A WARM, DRY AND STYLISH PRODUCT TO GO OUT IN ALL CONDITIONS AND HAVE FUN

ALUMYS HAVE ALUMYS WILL

SCOPE SHELL JACKET

THE FUTURE MEETS THE PAST WITH CLASSIC STYLING BUT ALL THE CURRENT FEATURES YOU NEED TO HELP MAKE YOUR DAY IN THE SNOW THE BEST IT CAN BE.



FEATURES

- · CRITICALLY SEAM-SEALED
- · ADJUSTABLE 3-PIECE HOOD
- · MESH BACKED UNDERARM VENTILATION
- · YKK® AQUAGUARD® ZIPPERS
- · AUDIO ROUTING
- · JACKET TO PANT CONNECT
- · LYCRA WRIST GAITERS
- · STRETCH POWDER SKIRT
- · INTERIOR GOGGLE POCKET
- · SLEEVE PASS POCKET
- · EASY ADJUST HEM W/ HAND POCKET ACCESS
- · CUFF ADJUSTMENT W/EXTENSIONS
- · BRUSHED TRICOT CHIN GUARD



LYCRA WRIST GAITER



SLEEVE PASS



JACKET TO PANT CONNECT



INTERIOR GOGGLE



UNDERARM VENTILATION



AUDIO ROUTING

FABRIC

- · 3L STRETCH TWILL
- · LINING BRUSHED TRICOT / PRINTED TAFFETA / LYCRA / MESH



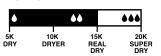
· STANDARD WITH DROPTAIL



SIZES · XS - 2XL


WATERPROOF

·15K / 10K



INSULATION

·SHELL



AGENT ANORAK PULLOVER JACKET

A RIDER FAVORITE, THE AGENT PULLOVER ANSWERS THE QUESTION- WHAT DO YOU GET WHEN YOU MIX EQUAL PARTS DRIP, FUNCTION AND COMFORT?



FEATURES

- · CRITICALLY SEAM-SEALED
- · ADJUSTABLE 3-PIECE HOOD
- · SIDE ZIP ENTRY
- · MESH BACKED UNDERARM VENTILATION
- · LYCRA WRIST GAITERS
- · STRETCH POWDER SKIRT
- · JACKET TO PANT CONNECT
- · SLEEVE PASS POCKET
- · EASY ADJUST HEM
- · CUFF ADJUSTMENT W/EXTENSION
- · AUDIO ROUTING
- · BRUSHED TRICOT CHIN GUARD



SLEEVE PASS POCKET





UNDERARM VENTILATION



JACKET TO PANT



LYCRA WRIST GAITORS



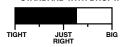
CUFF ADJUSTMENT

FABRIC

- · 2L MINI TWILL
- · LINING BRUSHED TRICOT / PRINTED TAFFETA / LYCRA / MESH



· STANDARD WITH DROPTAIL

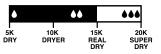


SIZES

· XS - 2XL

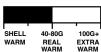
WATERPROOF

· 15K / 10K



INSULATION

· 40 GM



RECON SHELL JACKET

THE RECON JACKET DESIGN IS INSPIRED BY CLASSIC TRACK JACKETS BUT USES ALL THE IMPORTANT MATERIALS AND FEATURES TO KEEP YOU DRY AND WARM. SO WHEN YOU WANT TO LOOK SPORTY AND FRESH AND AVOID WEARING A WET RAG- STEP UP TO THE RECON.



FEATURES

- · CRITICALLY SEAM-SEALED
- · ADJUSTABLE 3-PIECE HOOD
- · MESH BACKED UNDERARM VENTILATION
- · AUDIO ROUTING
- · JACKET TO PANT CONNECT
- · LYCRA WRIST GAITERS
- · STRETCH POWDER SKIRT
- · INTERIOR GOGGLE POCKET
- · SLEEVE PASS POCKET
- · EASY ADJUST HEM W/ HAND POCKET ACCESS
- · CUFF ADJUSTMENT W/EXTENSIONS
- · BRUSHED TRICOT CHIN GUARD



SLEEVE PASS POCKET



JACKET TO PANT CONNECT



UNDERARM VENTILATION



HIGH DENSITY RUBBER LABEL




LYCRA WRIST GAITORS



INTERIOR GOGGLE

FABRIC

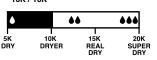
- · 2L OXFORD TWILL
- · LINING PRINTED TAFFETA / BRUSHED TRICOT / LYCRA / MESH



SIZES
· XS - 2XL


WATERPROOF

· 10K / 10K



INSULATION

·SHELL



SCOUT INSULATED JACKET

SOME PEOPLE ARGUE THAT BEST DAYS OF SNOWBOARDING WERE IN THE MID 90'S. WE DO NOT DISAGREE. AND IF YOU WANT TO RELIVE THAT SPECIAL PERIOD WITH A THROWBACK DESIGN BUT WITH ALL THE ADVANCES IN TECHNOLOGY THE LAST 25 YEARS HAS PROVIDED THEN THE SCOUT JACKET IS FOR YOU.



FEATURES

- · CRITICALLY SEAM-SEALED
- · ADJUSTABLE 3-PIECE HOOD
- · MESH BACKED UNDERARM VENTILATION
- · AUDIO ROUTING
- · JACKET TO PANT CONNECT
- · LYCRA WRIST GAITERS
- · STRETCH POWDER SKIRT
- · INTERIOR GOGGLE POCKET
- · SLEEVE PASS POCKET
- · EASY ADJUST HEM W/ HAND POCKET ACCESS
- · CUFF ADJUSTMENT W/EXTENSIONS
- · BRUSHED TRICOT CHIN GUARD



SLEEVE PASS POCKET



HIGH DENSITY RUBBER LABEL



JACKET TO PANT CONNECT



UNDERARM



LYCRA WRIST GAITORS



CUFF ADJUSTMENT

FABRIC

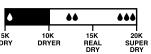
- · 2L MNI TWILL
- · LINING PRINTED TAFFETA / BRUSHED TRICOT / LYCRA / MESH



SIZES · XS - 2XL

WATERPROOF

· 10K / 10K



INSULATION

· 40 GM



CHAOS PULLOVER JACKET

THE CHAOS JACKET HAS BEEN SESSIONS BEST SELLING JACKET FOR THE PAST FEW YEARS AND IT IS EASY TO SEE WHY- FUN DESIGN, GREAT FIT, A COLOR FOR EVERY TASTE AND STYLE CRED. THIS JACKET WILL NOT LET YOU DOWN.



FEATURES

- · CRITICALLY SEAM-SEALED
- · ADJUSTABLE 3-PIECE HOOD
- MESH BACKED UNDERARM VENTILATION
- · JACKET TO PANT CONNECT
- · LYCRA WRIST GAITERS
- · STRETCH POWDER SKIRT
- · SLEEVE PASS POCKET
- · EASY ADJUST HEM W
- · CUFF ADJUSTMENT W/EXTENSIONS
- · BRUSHED TRICOT CHIN GUARD
- · DUAL TOP LOAD POCKETS
- · ZIPPER ENTRY KANGAROO HAND POCKETS



SIDE ZIP ENTRY



JACKET TO PANT CONNECT



TOP LOAD POCKETS AND ZIPPER HAND POCKETS



CUFF ADJUSTMENT W/ EXTENSION



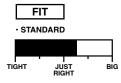
HALF ZIP WITH VELCRO CLOSURE



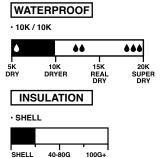
LYCRA WRIST

FABRIC

- · 2L OXFORD
- · LINING PRINTED TAFFETA / STRETCH LYCRA / MESH



SIZES
· XS - 2XL



EXTRA WARM

REAL WARM

WARM

VITAL JACKET

THE VITAL JACKET IS A GREAT EXAMPLE OF KISS- KEEP IT SIMPLE SNOWBOARDER. YOU GET THE KEY ELEMENTS TO KEEP YOU WARM AND DRY WRAPPED UP IN A CLASSIC DESIGN THAT DOES NOT GO OUT OF STYLE.



FEATURES

- · CRITICALLY SEAM-SEALED
- · ADJUSTABLE HOOD
- · MESH BACKED UNDERARM VENTILATION
- · JACKET TO PANT CONNECT
- · POWDER SKIRT
- · INTERIOR GOGGLE POCKET
- · ZIPPER HAND POCKETS
- · CUFF ADJUSTMENT W/EXTENSIONS
- · BRUSHED TRICOT CHIN GUARD



LOGO SCREEN PRINT





CUFF ADJUSTMENT W/ EXTENSIONS



ZIPPER HAND POCKETS



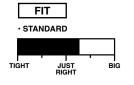
JACKET TO PANT CONNECT





FABRIC

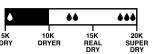
· 2L PLAIN WEAVE / MINI TWILL · LINING - BRUSHED TRICOT / TAFFETA / MESH



SIZES · XS - 2XL


WATERPROOF

· 10K / 8K



INSULATION

·SHELL



MISSION JACKET

A SIMPLE FUNCTIONAL PIECE THAT FEATURES AN ADJUSTABLE HOOD AND ELASTIC GRIPPER HEM. THIS ONE WILL LOOK GOOD ON THE HILL AND IN THE STREETS.



FEATURES

- · CRITICALLY SEAM-SEALED
- · ADJUSTABLE HOOD
- · ZIPPER HAND POCKETS
- · SLEEVE RIB CUFF ADJUSTMENT W/EXTENSIONS
- · ELASTIC GRIPPER HEM



SLEEVE RIB AND CUFF ADJUSTMENT



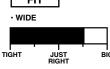
ZIPPER HAND POCKETS

FABRIC

- · 2L MINI TWILL
- · LINING- BRUSHED TRICOT/ **EMBOSSED TAFFETA / TAFFETA**



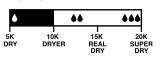
SIZES



· XS - 2XL


WATERPROOF

· 10K / 10K



INSULATION

·SHELL



PANTS



SESSIONS HAS PANTS FOR EVERY OCCASION. WE HAVE PANTS FOR POWDER, PANTS FOR PARK LAPS, FANTS FOR PARK LAPS IN POWDER.

ALWAYS HAVE ALWAYS WILL

SIGNAL BIB

IF YOU DO NOT OWN A PAIR OF BIBS YET YOU SHOULD PROBABLY PICK THESE UP. THE SIGNAL BIB IS ROOMY FOR EASE OF MOVEMENT, KEEPS THE ELEMENTS OUT BETTER THAN REGULAR PANTS AND STYLE POINTS DUE TO ITS COOL DESIGN.







FEATURES

- · CRITICALLY SEAM-SEALED
- · ADJUSTABLE SHOULDER STRAPS
- · CHEST POCKET
- · MESH BACKED INSEAM VENTS
- · E-ZEE PEE ACCESS
- 2 WAY CENTER FRONT ZIP
- · SNAP HEM GUSSET
- · CORDURA REINFORCED BACK HEM
- · KNEE ARTICULATION
- · BOOT GAITERS
- · BOOT HOOKS



CHEST POCKET



2 WAY CENTER FRONT ZIPPER



INSEAM VENTS

FABRIC

- · 2L OXFORD
- · LINING BRUSHED TRICOT / EMBOSSED TAFFETA / MESH



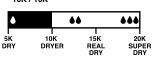


SIZES

· XS - 2XL


WATERPROOF

· 10K / 10K



INSULATION

· 40 GM - SEAT / KNEE



MAJOR CARGO PANT

WHY DO WE CALL THIS THE MAJOR PANT? MAJOR VOLUME, MAJOR STORAGE OPTIONS, MAJOR COMFORT, MAJOR DRIP. THAT'S WHY.









FEATURES

- · CRITICALLY SEAM-SEALED
- · MESH BACKED INSEAM VENTS
- · EXTERNAL WAIST ADJUSTMENT SYSTEM
- · POWDER SKIRT INTERFACE
- · SNAP HEM GUSSET
- · CORDURA REINFORCED BACK HEM
- · KNEE ARTICULATION
- · CARGO POCKET
- · GLOVE HOOK
- · BOOT GAITERS
- · BOOT HOOKS
- · MULTI HOOK



GLOVE HOOK

MULTI HOOK





POWDER SKIRT INTERFACE



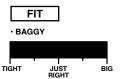
CARGO POCKET



MESH BACKED INSEAM VENTS

FABRIC

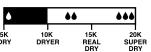
- · 2L TWILL
- · LINING BRUSHED TRICOT / EMBOSSED TAFFETA / MESH



SIZES · XS - 2XL

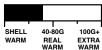


· 10K / 10K



INSULATION

· 40 GM - SEAT / KNEE



SQUADRON STANDARD FIT CARGO PANT

THIS PANT IS A PERFECTLY MODERN STANDARD FIT CARGO, REP YOUR STREET STYLE WHILE SHREDDING THE MOUNTAIN. THE SQUADRON DESIGN COMBINES COMFORT WITH STYLE.









FEATURES

- · CRITICALLY SEAM-SEALED
- · MESH BACKED INSEAM VENTS
- · EXTERNAL WAIST ADJUSTMENT SYSTEM
- · POWDER SKIRT INTERFACE
- · SNAP HEM GUSSET
- · CORDURA REINFORCED BACK HEM
- · KNEE ARTICULATION
- · BOOT GAITERS
- · BOOT HOOKS



CARGO POCKETS

MULTI HOOK



MESH BACKED INSEAM VENTS



FABRIC

- · 3L STRETCH TWILL
- · LINING PRINTED TAFFETA / **BRUSHED TRICOT / MESH**



· STANDARD

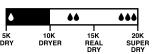




· XS - 2XL

WATERPROOF

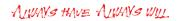
· 10K / 10K



INSULATION

·40 GM - SEAT / KNEE





THE CAPITAL IS THE ULTIMATE IN LO-FI PANT DESIGN. STREAMLINED AND SIMPLE BUT KEEPS YOU DRY AND WARM.





FEATURES

- · CRITICALLY SEAM-SEALED
- · MESH BACKED INSEAM VENTS
- · EXTERNAL WAIST ADJUSTMENT SYSTEM
- · POWDER SKIRT INTERFACE
- · SNAP HEM GUSSET
- · CORDURA REINFORCED BACK HEM
- · KNEE ARTICULATION
- · BOOT GAITERS
- · BOOT HOOKS
- · ZIPPER HAND POCKETS
- · VELCRO SECURE BACK POCKET



POWDER SKIRT INTERFACE



MESH BACKED INSEAM VENTS

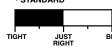


BOOT HOOKS

FABRIC

- · 2L PLAIN WEAVE
- · LINING TAFFETA / BRUSHED TRICOT / MESH



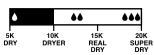


SIZES

· XS - 2XL


WATERPROOF

· 10K / 8K



INSULATION

·SHELL



BRACKET JOGGER PANT

THE BRACKET HAS BECOME A TEAM FAVORITE. THE SOFTSHELL MATERIAL COMBINED WITH THE STREET FIT AND DESIGN ALLOWS YOU TO LOOK CASUAL BUT FEEL PERFORMANCE.





- · CRITICALLY SEAM-SEALED
- · INTERNAL WAIST ADJUSTMENT SYSTEM
- · HAND POCKETS
- · BACK POCKETS
- · KNEE ARTICULATION
- · ELASTIC GRIPPER HEM



EASY ADJUST BELT





ZIPPER HAND POCKETS



· LINING- BRUSHED TRICOT/ **EMBOSSED TAFFETA / TAFFETA**

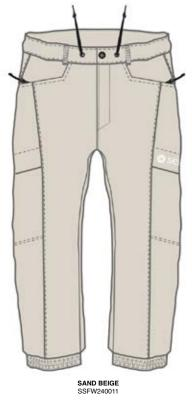


· SUPER BAGGY



SIZES

· XS - 2XL




WATERPROOF

· 10K / 10K



INSULATION

·SHELL



AWA

ALWAYS HAVE ALWAYS WILL



SESSIONS

SESSIONS



SESSIONS

DWR FLEECE HOODIE

SE24F103PK





DWR FLEECE CREW

SE24F104CN





HARDGOODS?

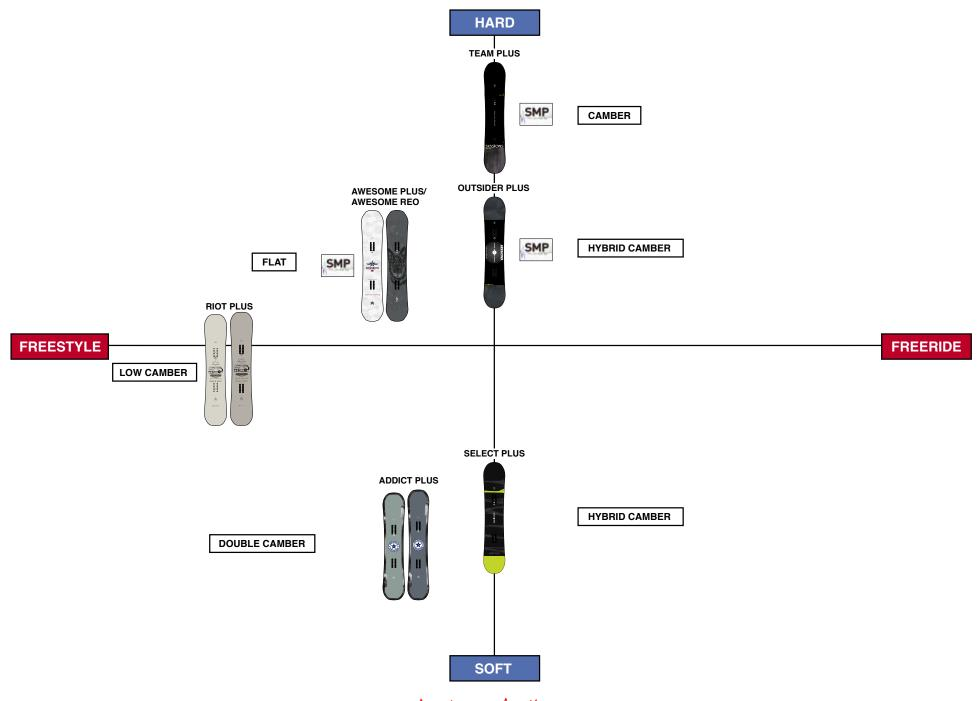


"OH HELL YESI I'VE BEEN SNOWBOARDING SINCE 1980, TO SEE SESSIONS COMING OUT WITH THEIR FIRST, SNOWBOARDS AFTER ALL THESE YEARS, ALL I CAN SAY IS I'M STOKED TO BE ABLE TO GO RIDE A SESSIONS SNOWBOARD - JOEL GOMEZ
-FOUNDER, JOEL GOMEZ

SESSIONS BEGAN AS THE ORIGINAL SKATE SHOP EMBEDDED IN THE HARDCORE NORTHERN CALIFORNIA SCENE. EQUAL PARTS SKATEBOARDING AND ROCK-N-ROLL, SESSIONS WAS SYNONYMOUS WITH THE BACKYARD RAMPS, PARKS, STREET SPOTS AND RIPPERS OF THE DAY. SESSIONS WAS THE FIRST BRAND TO MAKE THE SEAMLESS CONNECTION FROM SKATE AND MUSIC INTO SNOWBOARDING AND THIS LEGACY CONTINUES TIL THIS DAY. THIS IS WHO WE ARE, WHAT WE DO...

ALWAYS HAVE ALWAYS WILL

24/25 SESSIONS SNOWBOARD MATRIX DIAGRAM



ALWAYS HAVE ALWAYS WILL



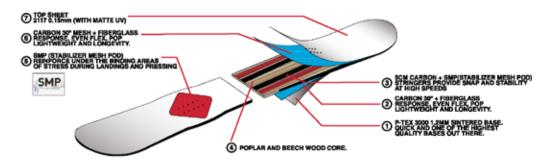
TEAM PLUS

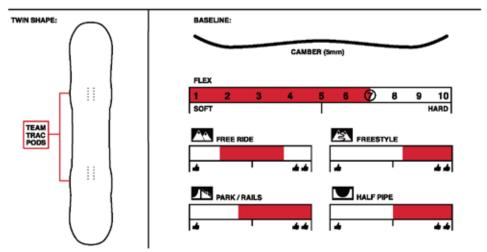
THIS IS THE ULTIMATE CAMBER BOARD THAT YOU HAVE BEEN WAITING FOR.

THE SIDE CUT HAS UNIQUE SHAPE UNDER THE BINDING AREAS, CALLED TEAM TRAC PODS, WHICH HELPS THE BOARD HOLD ITS EDGE ON HARD PACK WITHOUT INTERFERING WITH YOUR POWDER RUNS. THIS SPECIAL EXTRA EDGE MAKES SURE YOU STAY STABLE IN THOSE TURNS, AND ALSO PREVENTS YOU FROM SLIPPING OUT WHEN APPROACHING A KICKER LIP.

UTILIZING A MESH CARBON SHEET IN TWO LAYERS MAKES THIS BOARD LIGHT, RESPONSIVE YET PLAYFUL, AND MAKES IT DIFFICULT TO LOOSEN A FIBERGLASS REINFORCEMENT PLATE IS USED UNDER THE BINDING AREA TO HELP STRENGTHEN THE BOARD ON THOSE STRESS AREAS IN LANDINGS AND DURING PRESS.

SLOPESTYLE, HALF PIPE, GROUND TRICKS, AND CARVING, THIS IS A DO IT ALL AND DO IT WELL BOARD FOR THOSE WANTING THE BEST PERFORMANCE FROM THEIR BOARD.





SIZIL	EFFECTIVE EDGE CM	NOSE WIDTH	TAIL WIDTH MM	WAIST WIDTH MM	SIDE CUT RADIUS MM	STANCE WIDTH CM	SETBACK MM
149	1090	287.6	287.6	250	5.6	540	20
152	1110	291.6	291.6	252	6.6	540	20
155	1140	295.6	295.6	254	5.6	540	20







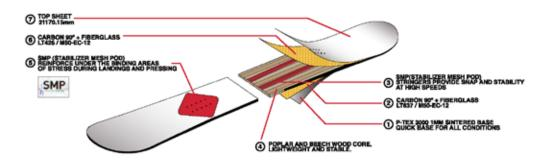


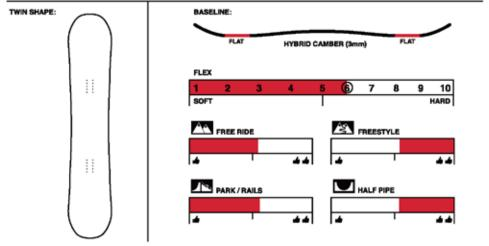


OUTSIDER PLUS

POPLAR AND BEECH ARE MIXED IN THE CORE MATERIAL, AND THE SHEET WOVEN WITH CARBON AND GRASS FIBER CREATE A FIRM BOARD TORSIONALLY. BUT ALLOWS FOR EXTRA STABILITY. THANKS TO THE HYBRID CAMBER. THIS BOARD HOLDS ITS LINE AND HAS EXCELLENT STRAIGHT RUNNING STABILITY. THIS BOARD IS BUILT FOR SPEED, AND ITS SENSE OF STABILITY WHEN IT COMES OUT THE FASTER YOU PUSH IT.

BY PUTTING SMP(STABILIZER MESH POD) UNDER THE BINDING, THE BOARD IS RESPONSIVE TO YOUR MOVEMENTS AND IS RECOMMENDED FOR SNOWBOARDERS WHO ENJOY BIG KICKERS, HALF PIPES AND HIGH-SPEED CARVING THAT CAN REALLY CONTROL THE BOARD AND THE BOARD RESPONDS GREAT.





SIZE	EFFECTIVE EDGE CM	NOSE WIDTH MM	TAIL WIDTH MM	WAIST WIDTH MM	SIDE CUT RADIUS MM	STANCE WIDTH CM	SETBACK MM
148	1090	266.9	285.9	248	7.5	540	20
151	1110	290.8	290.8	250	7.5	540	20
154	1140	294.4	294.4	252	7.6	540	20









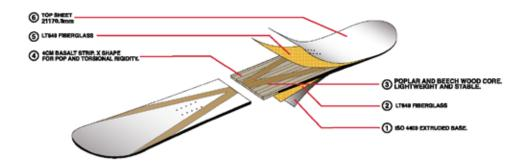
BASE

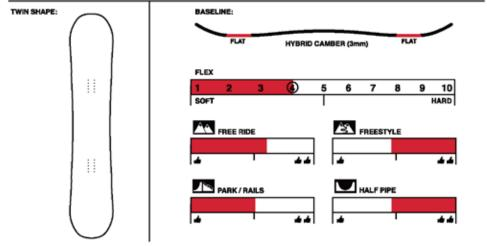


SELECT PLUS

A FULL LENGTH POPLAR CORE PROVIDES , WHILE A X SHAPE BASALT STRIP 4CM WIDE RUNNING OUT TO THE CONTACT ALLOWS FOR A NICE FLEXING BOARD, WITH A RIGHT AMOUNT OF TORSIONAL STIFFNESS IN THE CENTER WHERE THE STRIPS CROSS OVER.

THE HYBRID CAMBER COMBINED WITH THE X SHAPE BASALT MAKES IT EASIER TO LEARN SPIN TRICKS, AND PRACTICE THEIR OLLIES AND RECEOMMEND FOR BEGGINERS AS AN OVERALL EASY TO RIDER AND TURNING BOARD.





SIZE	EFFECTIVE EDGE CM	NOSE WIDTH MM	TAIL WIDTH	WAIST WIDTH MM	SIDE CUT RADIUS MM	STANCE WIDTH CM	SETBACK MM
148	1080	288.9	288.9	248	7.5	540	20
151	1110	290.8	290.8	250	7.5	540	20
154	1140	294.4	294.4	252	7.6	540	20









AWESOME PLUS / REO

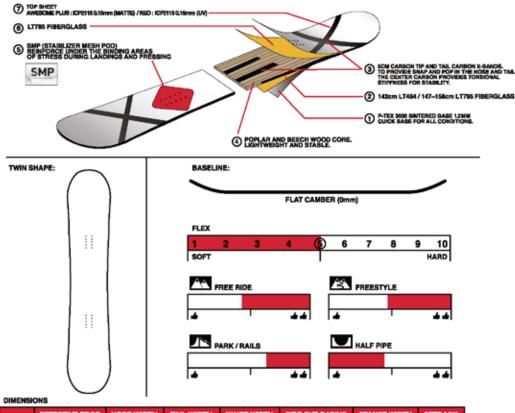
UNLIKE THE CAMBER MODELS, THE INITIAL OPERATION OF THE TURN IS QUICK AND IT IS EASY TO SPIN, AND THE FLAT CAMBER DESIGNS MEANS DON'T HAVE TO FIGHT AS MUCH TO HOLD YOUR NOSE AND TAIL PRESSES.

THANKS TO THE X-SHAPED CARBON IN THE NOSE AND TAIL, THERE IS FIRM POP, WHICH MAKES LAUNCHING OFF OF KICKERS

CARBON PUT BETWEEN THE BINDINGS ADDS SOME TORSION STIFFNESS FOR EASY AND COMFORTABLE CARVING.

SMP (STABILIZER MESH POD) IS USED UNDER THE BINDING AREA TO HELP STRENGTHEN THE BOARD ON THOSE STRESS AREAS IN LANDINGS AND DURING PRESS.

THE FLAT CAMBER IS AN ALL-ROUND BOARD FOR INTERMEDIATE TO ADVANCED RIDERS WHO WANT TO ENJOY FREE RIDING WHILE STILL HITTING UP THE PARK, SOME GROUND TRICKS THROWN IN HERE AND THERE.











BASE



REO TAKAHASHI MODEL

TOP



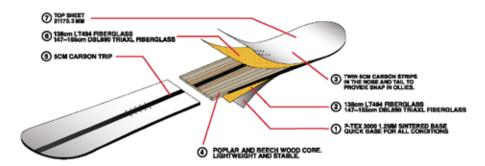
RIOT PLUS

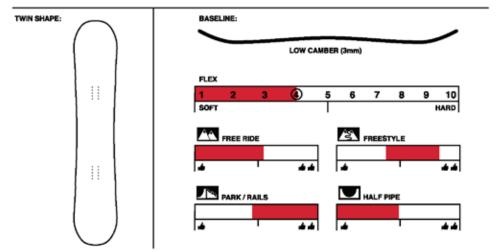
A SOFT FLEX CENTER MAKES IT EASY TO PULL UP THE NOSE AND TAIL, WHILE A CARBON STRIP IS VERTICALLY PLACED IN THE CENTER FROM TIP TO TAIL, CREATING A STRONG SNAP FOR OLLIES AND NOLLIES, CREATING HIGHER OLLIES FOR THAN TRADITIONAL BOARDS.

STABLE AT ALL SPEEDS DUE TO A SOFTER CENTER, BUT STIFFER NOSE AND TAIL, MEANS YOU JUST POINT IT AND GO.

IN ADDITION, SETTING A WIDE CENTER WIDTH FACILITATES JIB TRICKS AND FACILITATES STABLE LANDING WITHOUT ASKING SNOW QUESTIONS.

THE COMBINATION OF POPLAR AND BEECH AS THE CORE MATERIAL, MAKES THIS BOARD LIGHTWEIGHT, AND POPPY.





SIZE	EFFECTIVE EDGE CM	NOSE WIDTH	TAIL WIDTH	WAIST WIDTH	SIDE CUT RADIUS MM	STANCE WIDTH CM	SETBACK MM
138	980	276	276	235	6.2	450	۰
147	1070	294.4	294.4	262	7.1	510	۰
151	1110	297.A	297.4	254	7.4	540	۰
155	1150	3,006	300.6	256	7.8	540	٥







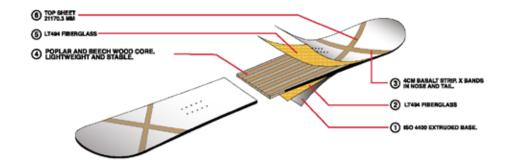


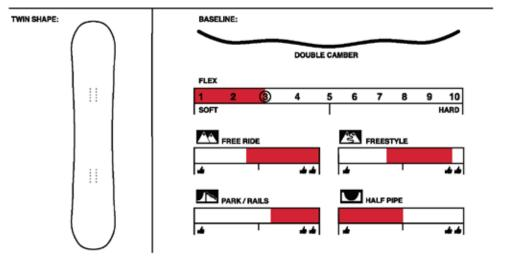
ADDICT PLUS

THE HYBRID DOUBLE CAMBER MAKES THIS BOARD FORGIVING ON TURNS, WHILE THE SOLID POPLAR CORE IS LIGHTWEIGHT, AND HAS NICE SOLID FEELING.

A SOFTER TORSIONAL CENTER FLEX MAKES IT FOR BEGINNER'S TO LEARN HOW TO CONTROL THEIR BOARD FOR GROUND TRICKS, WHILE THE BASALT X BANDS IN NOSE AND TAIL PROVIDE SOME POP IN NOSE AND TAIL PRESSES.

RECOMMENDED FOR ENTRY LEVEL USERS WHO WANT TO FOCUS ON GROUND TRICKS, OR THOSE WHO SNOWBOARDED IN THE PAST AND LOOKING TO COME BACK WITH A PLAYFUL FREESTYLE BOARD.





SIZE	EFFECTIVE EDGE CM	NOSE WIDTH MM	TAIL WIDTH MM	WAIST WIDTH MM	SIDE CUT RADIUS MM	STANCE WIDTH CM	SETBACK MM
138	1000	285.2	206.2	242	6.6	460	0
144	1040	288	268	246	6.9	460	0
148	1080	289.6	289.6	248	7	540	0
151	1110	291.5	291.5	249	7.2	540	0
154	1140	295.1	295.1	252	7.4	540	0







GLOVES / APPAREL



Alvays have Alvays will

FIVE FINGER GLOVE

3 FINGER GLOVE















PADDING QUILT HOODIE JKT SE24F001JK



STITCH LOGO CREW







LIGHT PADDING COACH JKT SE24F003JK







LOGO LS TEE









WHITE



SCRAMBLER TWILL PANTS

SCRAMBLER DENIM PANTS

SE24F013PT



SE24F012PT

LIGHT INDIGO BLUE BLUE



